

OKLAHOMA HORSE RACING COMMISSION
STATISTICAL REPORT OF OPERATIONS
REMINGTON PARK – SIMULCAST RACE DAYS
JANUARY 1, 2008 THROUGH
DECEMBER 31, 2008

This publication is printed and issued by the State Auditor and Inspector as authorized by 74 O.S. 2001, § 212 and 74 O.S. 2001, § 3105(B). Forty copies have been prepared and distributed at a cost of \$63.00. Copies have been deposited with the Publications Clearinghouse of the Oklahoma Department of Libraries.

## STATE AUDITOR AND INSPECTOR

STEVE BURRAGE, CPA State Auditor



MICHELLE R. DAY, ESQ. Chief Deputy

2300 N. Lincoln Boulevard State Capitol, Room 100 Oklahoma City, OK 73105-4801 Phone (405) 521-3495 Fax (405) 521-3426 www.sai.ok.gov

February 10, 2009

#### TO THE MEMBERS OF THE OKLAHOMA HORSE RACING COMMISSION

Transmitted herewith is the Statistical Report of Operations for Remington Park – Simulcast Race Days, January 1, 2008 through December 31, 2008, which is the result of our monitoring and data accumulation.

We wish to take this opportunity to express our appreciation for the assistance and cooperation extended to our office during this time.

The Office of the State Auditor and Inspector is committed to serve the public interest by providing independent oversight by issuing reports that serve as a management tool to the state. Our goal is to ensure a government, which is accountable to the people of the State of Oklahoma.

Sincerely,

STEVE BURRAGE, CPA

STATE AUDITOR & INSPECTOR

## OKLAHOMA HORSE RACING COMMISSION STATISTICAL REPORT OF OPERATIONS REMINGTON PARK – SIMULCAST RACE DAYS JANUARY 1, 2008 THROUGH DECEMBER 31, 2008

### TABLE OF CONTENTS

	PAGE
INTRODUCTORY COMMENTS	iii
STATE AUDITOR AND INSPECTOR LETTER	1
DISTRIBUTION SUMMARY OF NET WAGERED	2
DISTRIBUTION SUMMARY OF NET WAGERED - SIMULCAST DAYS	3
NET WAGERED BY POOL	4
NET WAGERED BY BREED	5
NUMBER OF RACES BY BREED	6
OTHER STATISTICAL INFORMATION	7
PRIOR YEAR COMPARISON OF DISTRIBUTION SUMMARY OF NET WAGERED	8
PRIOR YEAR COMPARISON OF NET WAGERED BY POOL	9
PRIOR YEAR COMPARISON OF DISTRIBUTION NET WAGERED BY BREED	10
PRIOR YEAR COMPARISON OF NUMBER OF RACES BY BREED	11
PRIOR YEAR COMPARISON OF OTHER STATISTICAL INFORMATION	12
ENDNOTES	13
APPENDIX	14

## **INTRODUCTORY COMMENTS**

Statistical data and information contained herein are for presentation purposes only. Summations may differ due to rounding.

Statistical data compiled for this report is presented as a summary of wagers (handle), distribution of fees, commissions, and purses for each race meeting by association or fair. This compilation of statistical data does not purport to replace any association or independent auditor's end-of-meet conclusions.

Data contained in this report was compiled from the American Tote Company located at Remington Park.

Reference notes behind titles (See Note) indicate clarifying data in the Endnotes of this report.

A glossary of report terms, titles, and headings can be found in the Appendix.

## STATE AUDITOR AND INSPECTOR

STEVE BURRAGE, CPA State Auditor



MICHELLE R. DAY, ESQ. Chief Deputy

2300 N. Lincoln Boulevard State Capitol, Room 100 Oklahoma City, OK 73105-4801 Phone (405) 521-3495 Fax (405) 521-3426 www.sai.ok.gov

#### TO THE MEMBERS OF THE OKLAHOMA HORSE RACING COMMISSION

We compiled the information presented in this report from the statistical data obtained from the American Tote Company located at Remington Park for the Simulcast Race Days for January 1, 2008 through December 31, 2008.

We were not engaged to perform an audit in accordance with generally accepted auditing standards, the objective of which would be the expression of an opinion on specified elements or accounts. Accordingly, we do not express such an opinion. This report relates only to the procedures specified above and does not extend to any financial statements of the racetracks taken as a whole.

In planning and performing these procedures, we considered the internal control structure of the pari-mutuel departments; however, our procedures were substantially less in scope than the procedures we would have applied if we had been engaged to express an opinion on the internal controls. Accordingly, we do not express an opinion on their internal control structure.

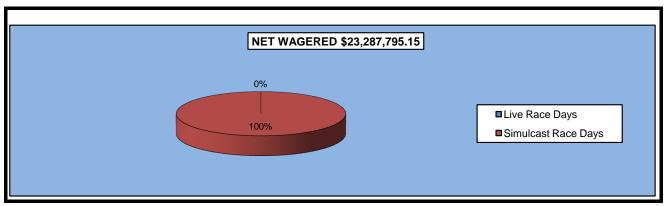
Sincerely,

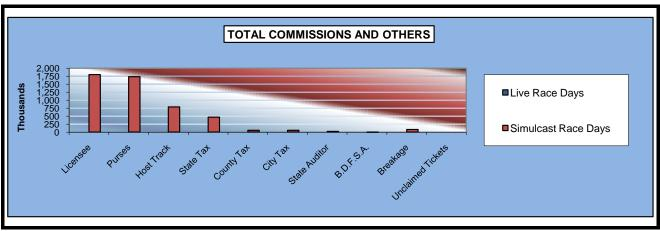
STEVE BURRAGE, CPA STATE AUDITOR & INSPECTOR

January 30, 2009

#### OKLAHOMA HORSE RACING COMMISSION STATISTICAL REPORT OF OPERATIONS REMINGTON PARK - SIMULCAST DAYS DISTRIBUTION SUMMARY OF NET WAGERED JANUARY 1, 2008 THROUGH DECEMBER 31, 2008

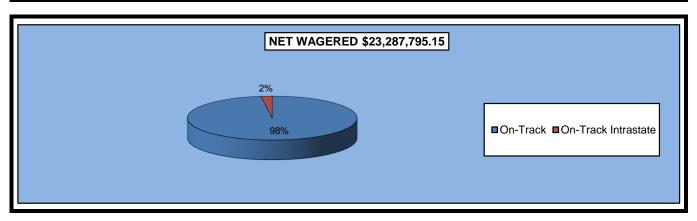
	Live Days	Simulcast Days	Total	Guest Facilities (See Note 1)	Grand Total
NET WAGERED	\$0.00	\$23,287,795.15	\$23,287,795.15	\$0.00	\$23,287,795.15
NET WAGERED	\$0.00	\$23,26 <i>1</i> ,193.13	\$23,261,193.13	φυ.υυ	\$23,267,793.13
COMMISSIONS:					
Licensee	0.00	1,797,600.72	1,797,600.72	0.00	1,797,600.72
Purses	0.00	1,732,764.23	1,732,764.23	0.00	1,732,764.23
Host Track	0.00	786,098.85	786,098.85	0.00	786,098.85
State Tax	0.00	465,755.96	465,755.96	0.00	465,755.96
County Tax (See Note 4)	0.00	55,196.71	55,196.71	0.00	55,196.71
City Tax (See Note 4)	0.00	55,196.71	55,196.71	0.00	55,196.71
State Auditor	0.00	23,051.57	23,051.57	0.00	23,051.57
Breeding Development Fund					
Special Account (B.D.F.S.A.)	0.00	739.29	739.29	0.00	739.29
OTHERS:	0.00	00 477 74	00 477 74	0.00	00 477 74
Breakage	0.00	83,477.71	83,477.71	0.00	83,477.71
Unclaimed Tickets (See Note 3)	0.00	0.00	0.00	0.00	0.00
TOTAL COMMISSIONS					
AND OTHERS:	\$0.00	\$4,999,881.75	\$4,999,881.75	\$0.00	\$4,999,881.75
	\$0.00	ψ 1,000,001.70	ψ1,000,001.70	ψ3.00	ψ1,000,001.70
NET PAID TO THE PUBLIC	\$0.00	\$18,287,913.40	\$18,287,913.40		

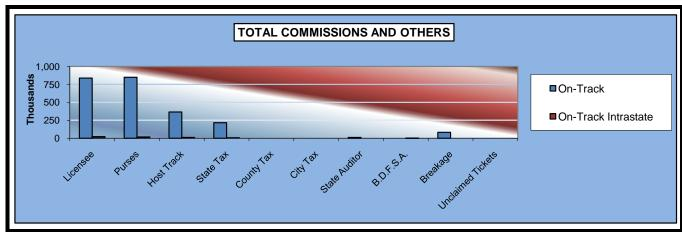




#### OKLAHOMA HORSE RACING COMMISSION STATISTICAL REPORT OF OPERATIONS REMINGTON PARK - SIMULCAST DAYS DISTRIBUTION SUMMARY OF NET WAGERED JANUARY 1, 2008 THROUGH DECEMBER 31, 2008

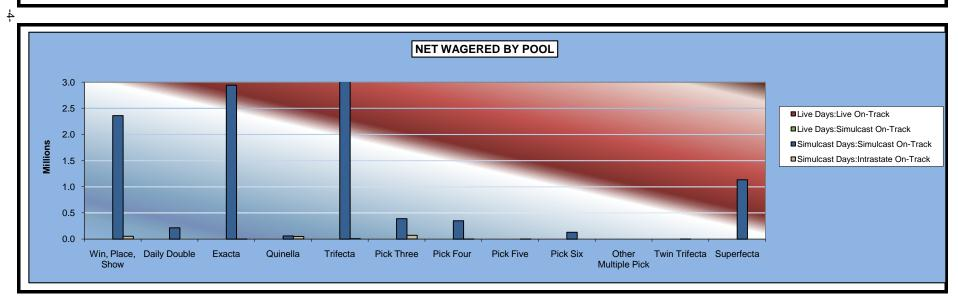
		Simulcas	st Days		
	Simulc	ast	Intrasta	ate	Grand
	On-Track	OTW	On-Track	OTW	Total
NET WAGERED	\$10,785,625.40	\$12,012,268.75	\$236,233.30	\$253,667.70	\$23,287,795.15
COMMISSIONS:					
Licensee	838,429.56	920,708.47	21,320.38	17,142.31	1,797,600.72
Purses	849,216.12	851,752.53	16,076.19	15,719.39	1,732,764.23
Host Track	365,546.03	402,752.52	9,148.32	8,651.98	786,098.85
State Tax	215,712.51	240,847.45	4,724.67	4,471.33	465,755.96
County Tax	0.00	54,055.21	0.00	1,141.50	55,196.71
City Tax	0.00	54,055.21	0.00	1,141.50	55,196.71
State Auditor	10,785.63	12,012.27	0.00	253.67	23,051.57
Breeding Development Fund					
Special Account (B.D.F.S.A.)	0.00	0.00	739.29	0.00	739.29
OTHERS:					
Breakage	81,455.59	0.00	2,022.12	0.00	83,477.71
Unclaimed Tickets	0.00	0.00	0.00	0.00	0.00
TOTAL COMMISSIONS					
AND OTHERS:	\$2,361,145.44	\$2,536,183.66	\$54,030.97	\$48,521.68	\$4,999,881.75
NET PAID TO THE PUBLIC	\$8,424,479.96	\$9,476,085.09	\$182,202.33	\$205,146.02	\$18,287,913.40





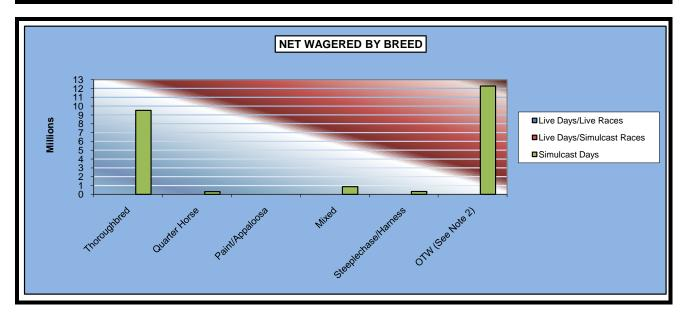
#### OKLAHOMA HORSE RACING COMMISSION STATISTICAL REPORT OF OPERATIONS REMINGTON PARK - SIMULCAST DAYS NET WAGERED BY POOL JANUARY 1, 2008 THROUGH DECEMBER 31, 2008

			Live D	ays				Simulcast	Days				
	Live R	aces	Simulcast	Races	Intras	tate	Simulcas	st Races	Intras	state	To	tal	Grand
	On-Track	OTW	On-Track	OTW	On-Track	OTW	On-Track	OTW	On-Track	OTW	On-Track	OTW	Total
Win, Place, Show	\$0	\$0	\$0	\$0	\$0	\$0	\$2,359,403	\$2,926,901	\$51,477	\$68,024	\$2,410,880	\$2,994,925	\$5,405,805
Daily Double	0	0	0	0	0	0	216,170	177,428	1,378	1,472	217,548	178,900	396,448
Exacta	0	0	0	0	0	0	2,941,018	2,967,983	48,708	63,187	2,989,726	3,031,170	6,020,896
Quinella	0	0	0	0	0	0	62,234	49,719	8,098	9,829	70,332	59,548	129,880
Trifecta	0	0	0	0	0	0	3,195,375	3,443,105	72,068	64,606	3,267,443	3,507,711	6,775,154
Pick Three	0	0	0	0	0	0	391,476	489,454	794	755	392,270	490,209	882,479
Pick Four	0	0	0	0	0	0	350,655	503,048	114	3,029	350,769	506,077	856,846
Pick Five	0	0	0	0	0	0	0	0	0	0	0	0	0
Pick Six	0	0	0	0	0	0	132,865	199,333	0	0	132,865	199,333	332,198
Other Multiple Pick	0	0	0	0	0	0	0	0	0	0	0	0	C
Twin Trifecta	0	0	0	0	0	0	2,554	2,979	0	0	2,554	2,979	5,533
Superfecta	0	0	0	0	0	0	1,133,875	1,252,319	53,596	42,766	1,187,471	1,295,085	2,482,556
NET WAGERED	\$0	\$0	\$0	\$0	\$0	\$0	\$10,785,625	\$12,012,269	\$236,233	\$253,668	\$11,021,858	\$12,265,937	\$23,287,795



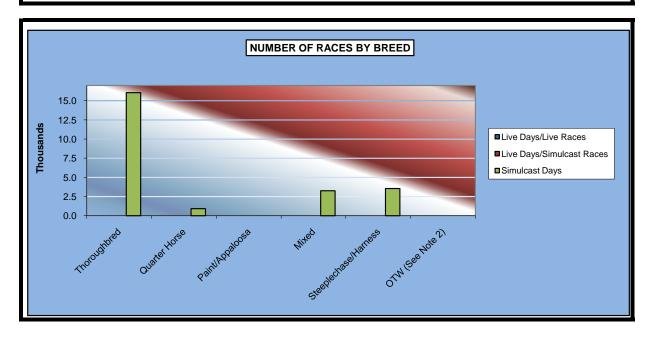
#### OKLAHOMA HORSE RACING COMMISSION STATISTICAL REPORT OF OPERATIONS REMINGTON PARK - SIMULCAST DAYS NET WAGERED BY BREED JANUARY 1, 2008 THROUGH DECEMBER 31, 2008

	Live Days Live Simulcast Races Races		Simulcast Days	Total Live Races	Total Simulcast Races	Grand Total
Thoroughbred	\$0	\$0	\$9,526,136	\$0	\$9,526,136	\$9,526,136
Quarter Horse	0	0	305,408	0	305,408	305,408
Paint/Appaloosa	0	0	0	0	0	0
Mixed	0	0	865,349	0	865,349	865,349
Steeplechase/Harness	0	0	324,966	0	324,966	324,966
OTW (See Note 2)	0	0	12,265,936	0	12,265,936	12,265,936
		•	•	•		
NET WAGERED	\$0	\$0	\$23,287,795	\$0	\$23,287,795	\$23,287,795



#### OKLAHOMA HORSE RACING COMMISSION STATISTICAL REPORT OF OPERATIONS REMINGTON PARK - SIMULCAST DAYS NUMBER OF RACES BY BREED JANUARY 1, 2008 THROUGH DECEMBER 31, 2008

	Live Days Live Simulcast Races Races		Simulcast Days	Total Live Races	Total Simulcast Races	Grand Total
					·	
Thoroughbred	0	0	16,069	0	16,069	16,069
Quarter Horse	0	0	909	0	909	909
Paint/Appaloosa	0	0	0	0	0	0
Mixed	0	0	3,248	0	3,248	3,248
Steeplechase/Harness	0	0	3,553	0	3,553	3,553
OTW (See Note 2)	0	0	0	0	0	0
NET WAGERED	0	0	23,779	0	23,779	23,779



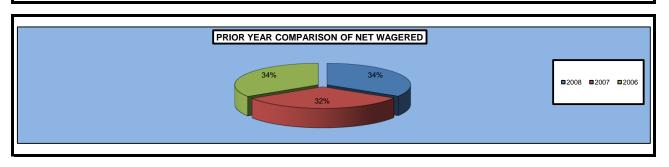
#### OKLAHOMA HORSE RACING COMMISSION STATISTICAL REPORT OF OPERATIONS REMINGTON PARK - SIMULCAST DAYS OTHER STATISTICAL INFORMATION JANUARY 1, 2008 THROUGH DECEMBER 31, 2008

	Live Days (See Note 5 )	Simulcast Days (See Note 5)	Race Meeting Totals/Averages
Net Wagered	\$0.00	\$23,287,795.15	\$23,287,795.15
Attendance	0	521,413	521,413
Average Daily Attendance	n/a	2,094	2,094
Number of Race Days	0	249	249
Average Daily Handle	n/a	\$93,525.28	\$93,525.28
Average Daily Wagered Per Capita	n/a	\$44.66	\$44.66
LIVE RACES Average Wagered Per Race: Thoroughbred	\$0.00	\$0.00	\$0.00
Quarter Horse	0.00	0.00	0.00
Paint/Appaloosa Mixed	0.00 0.00	0.00 0.00	0.00
Steeplechase/Harness	0.00	0.00	0.00
отw	\$0.00	\$0.00	\$0.00
Average Races Per Day	0.00	0.00	2.22
Thoroughbred  Quarter Horse	0.00 0.00	0.00 0.00	0.00
Paint/Appaloosa	0.00	0.00	0.00
Mixed	0.00	0.00	0.00
Steeplechase/Harness OTW	0.00 0.00	0.00 0.00	0.00 0.00
SIMULCAST RACES Average Wagered Per Race:			
Thoroughbred	\$0.00	\$592.83	\$592.83
Quarter Horse	0.00	335.98	335.98
Paint/Appaloosa Mixed	0.00 0.00	0.00 266.43	0.00 266.43
Steeplechase/Harness	0.00	200.43 91.46	91.46
OTW	\$0.00	\$515.83	\$515.83
Average Races Per Day	0.00	0.4.50	0.4.50
Thoroughbred  Quarter Horse	0.00 0.00	64.53 3.65	64.53 3.65
Paint/Appaloosa	0.00	0.00	0.00
Mixed	0.00	13.04	13.04
Steeplechase/Harness	0.00	14.27	14.27
OTW	0.00	95.50	95.50
Federal Income Tax Withheld	\$0	\$215,163	\$215,163
State Income Tax Withheld	\$0	\$48,544	\$48,544

## OKLAHOMA HORSE RACING COMMISSION STATISTICAL REPORT OF OPERATIONS REMINGTON PARK - SIMULCAST DAYS PRIOR YEAR COMPARISON - DISTRIBUTION SUMMARY OF NET WAGERED

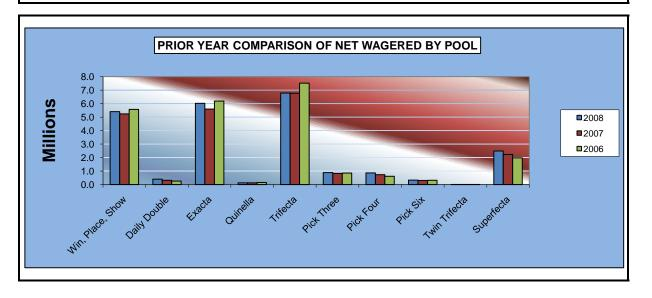
## JANUARY 1, 2008 THROUGH DECEMBER 31, 2008

	2008	2007	2006	2007 to 2008 Increase (Decrease)	% Change	2006 to 2007 increase (Decrease)	% Change
NET WAGERED	\$23,287,795.15	\$22,139,475.90	\$23,447,677.30	\$1,148,319.25	5.19%	(1,308,201.40)	-5.58%
COMMISSIONS:							
Licensee	1,797,600.72	1,702,071.91	1,813,387.78	95,528.81	5.61%	(111,315.87)	-6.149
Purses	1,732,764.23	1,672,151.47	1,774,959.49	60,612.76	3.62%	(102,808.02)	-5.79%
Host Track	786,098.85	733,721.86	774,236.58	52,376.99	7.14%	(40,514.72)	-5.23%
State Tax	465,755.96	442,789.60	468,953.49	22,966.36	5.19%	(26,163.89)	-5.58%
County Tax (See Note 4)	55,196.71	52,709.99	47,796.92	2,486.72	4.72%	4,913.07	10.28%
City Tax (See Note 4)	55,196.71	52,709.99	47,796.92	2,486.72	4.72%	4,913.07	10.289
State Auditor	23,051.57	21,923.67	23,194.98	1,127.90	5.14%	(1,271.31)	-5.48%
Breeding Development Fund							
Special Account	739.29	703.36	818.01	35.93	5.11%	(114.65)	-14.02%
OTHERS:							
Breakage	83,477.71	83,491.70	94,941.36	(13.99)	-0.02%	(11,449.66)	-12.069
Unclaimed Tickets	0.00	0.00	0.00	0.00	0.00%	0.00	0.00%
TOTAL COMMISSIONS AND							
OTHERS	\$4,999,881.75	\$4,762,273.55	\$5,046,085.53	\$237,608.20	4.99%	(\$283,811.98)	-5.62%
TOTAL COMMISSIONS							
RECEIVED FROM GUEST							
FACILITIES	\$0.00	\$0.00	\$0.00	\$0.00	0.00%	\$0.00	0.00%
NET PAID TO THE PUBLIC	\$18,287,913.40	\$17,377,202.35	\$18,401,591.77	\$910,711.05	5.24%	(\$1,024,389.42)	-5.57%



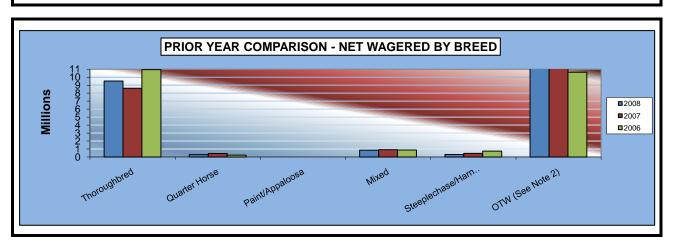
#### OKLAHOMA HORSE RACING COMMISSION STATISTICAL REPORT OF OPERATIONS REMINGTON PARK - SIMULCAST DAYS PRIOR YEAR COMPARISON - NET WAGERED BY POOL JANUARY 1, 2008 THROUGH DECEMBER 31, 2008

	2008	2007	2006	2007 to 2008 Increase (Decrease)	% Change	2006 to 2007 increase (Decrease)	% Change
Win, Place, Show	\$5,405,805	\$5,238,013	\$5,574,091	\$167,792	3.20%	(\$336,078)	-6.03%
Daily Double	396,448	313,034	262,294	83,414	26.65%	50,740	19.34%
Exacta	6,020,896	5,596,145	6,191,338	424,751	7.59%	(595,193)	-9.61%
Quinella	129,880	127,126	152,008	2,754	2.17%	(24,882)	-16.37%
Trifecta	6,775,154	6,766,325	7,509,879	8,829	0.13%	(743,554)	-9.90%
Pick Three	882,479	830,534	845,308	51,945	6.25%	(14,774)	-1.75%
Pick Four	856,846	732,848	612,332	123,998	16.92%	120,516	19.68%
Pick Five	0	0	0	0	0.00%	0	0.00%
Pick Six	332,198	301,358	320,758	30,840	10.23%	(19,400)	-6.05%
Other Multiple Pick	0	0	0	0	0.00%	0	0.00%
Twin Trifecta	5,533	7,463	6,278	(1,930)	-25.86%	1,185	18.88%
Superfecta	2,482,556	2,226,630	1,973,392	255,926	11.49%	253,238	12.83%
NET WAGERED	\$23,287,795	\$22,139,476	\$23.447.678	\$1.148.320	5.19%	(\$1,308,202)	-5.58%



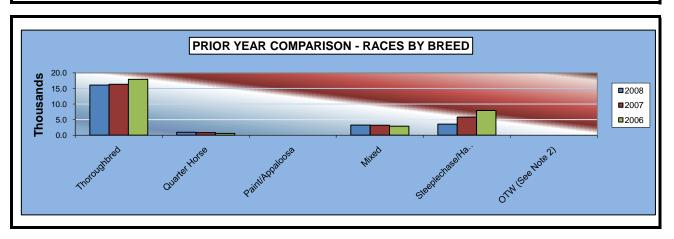
#### OKLAHOMA HORSE RACING COMMISSION STATISTICAL REPORT OF OPERATIONS REMINGTON PARK - SIMULCAST DAYS PRIOR YEAR COMPARISON - NET WAGERED BY BREED JANUARY 1, 2008 THROUGH DECEMBER 31, 2008

	2008	2007	2006	2007 to 2008 Increase (Decrease)	% Change	2006 to 2007 increase (Decrease)	% Change
	<b>***</b>	<b>*</b>	<b>*</b> ***********************************	40.00		(20 007 740)	
Thoroughbred	\$9,526,136	\$8,615,879	\$10,941,597	\$910,257	10.56%	(\$2,325,718)	-21.26%
Quarter Horse	305,408	436,550	246,605	(131,142)	-30.04%	189,945	77.02%
Paint/Appaloosa	0	0	0	0	0.00%	0	0.00%
Mixed	865,349	922,188	889,908	(56,839)	-6.16%	32,280	3.63%
Steeplechase/Harness	324,966	451,529	748,028	(126,563)	-28.03%	(296,499)	-39.64%
OTW (See Note 2)	12,265,936	11,713,330	10,621,538	552,606	4.72%	1,091,792	10.28%
NET WAGERED	\$23,287,795	\$22,139,476	\$23,447,676	\$1,148,319	5.19%	(\$1,308,200)	-5.58%



#### OKLAHOMA HORSE RACING COMMISSION STATISTICAL REPORT OF OPERATIONS REMINGTON PARK - SIMULCAST DAYS PRIOR YEAR COMPARISON - NUMBER OF RACES BY BREED JANUARY 1, 2008 THROUGH DECEMBER 31, 2008

	2008	2007	2006	2007 to 2008 Increase (Decrease)	% Change	2006 to 2007 increase (Decrease)	% Change
Thoroughbred	16,069	16,365	17,965	(296)	-1.81%	(1,600)	-8.91%
Quarter Horse	909	802	554	107	13.34%	248	44.77%
Paint/Appaloosa	0	0	0	0	0.00%	0	0.00%
Mixed	3,248	3,209	2,861	39	1.22%	348	12.16%
Steeplechase/Harness	3,553	5,788	7,894	(2,235)	-38.61%	(2,106)	-26.68%
OTW (See Note 2)	0	0	0	0	0.00%	0	0.00%
NET WAGERED	23,779	26,164	29,274	(2,385)	-9.12%	(3,110)	-10.62%



#### OKLAHOMA HORSE RACING COMMISSION STATISTICAL REPORT OF OPERATIONS REMINGTON PARK - SIMULCAST DAYS PRIOR YEAR COMPARISON - STATISTICAL INFORMATION JANUARY 1, 2008 THROUGH DECEMBER 31, 2008

				2007 to 2008		2006 to 2007	
	2008	2007	2006	Increase (Decrease)	% Change	increase (Decrease)	% Change
Net Wagered	\$23,287,795.15	\$22,139,475.90	\$23,447,677.30	\$1,148,319.25	5.19%	(\$1,308,201.40)	-5.58%
Attendance	521,413	431,611	489,249	89,802	20.81%	(57,638)	-11.78%
Average Daily Attendance	2,094	2,785	622	(691)	-24.81%	2,163	347.75%
Number of Race Days	249	155	156	94	60.65%	(1)	-0.64%
Number of Live Days	0	0	0	0	0%	0	0%
Average Daily Handle	\$93,525.28	\$142,835.33	\$127,042.00	(\$49,310.05)	-34.52%	\$15,793.33	12.43%
Average Daily Wagered Per Capita	\$44.66	\$51.29	\$47.93	(\$6.63)	-12.93%	\$3.36	7.01%
LIVE RACES Average Wagered Per Race:	40.00	<b>#</b> 0.00	00.00	Ф0.00	0.000/	40.00	0.000/
Thoroughbred Quarter Horse	\$0.00 0.00	\$0.00 0.00	\$0.00 0.00	\$0.00 0.00	0.00% 0.00%	\$0.00 0.00	0.00% 0.00%
Paint/Appaloosa	0.00	0.00	0.00	0.00	0.00%	0.00	0.00%
Mixed	0.00	0.00	0.00	0.00	0.00%	0.00	0.00%
Steeplechase/Harness OTW	0.00	0.00 \$0.00	0.00 \$0.00	00.0	0.00% 0.00%	00.0	0.00% 0.00%
OTW	\$0.00	\$0.00	\$0.00	\$0.00	0.00%	\$0.00	0.00%
Average Races Per Day							
Thoroughbred	0.00	0.00	0.00	0.00	0.00%	0.00	0.00%
Quarter Horse	0.00	0.00	0.00	0.00	0.00%	0.00	0.00%
Paint/Appaloosa	0.00	0.00 0.00	0.00	0.00	0.00%	0.00 0.00	0.00% 0.00%
Mixed Steeplechase/Harness	0.00 0.00	0.00	0.00 0.00	0.00	0.00% 0.00%	0.00	0.00%
OTW	0.00	0.00	0.00	0.00	0.00%	0.00	0.00%
SIMULCAST RACES							
Average Wagered Per Race: Thoroughbred	\$592.83	\$526.48	\$609.05	\$66.35	12.60%	(\$82.57)	-13.56%
Quarter Horse	335.98	544.33	445.14	(208.35)	-38.28%	99.19	22.28%
Paint/Appaloosa	0.00	0.00	0.00	0.00	0.00%	0.00	0.00%
Mixed	266.43	287.38	311.05	(20.95)	-7.29%	(23.67)	-7.61%
Steeplechase/Harness	91.46	78.01	94.76	13.45	17.24%	(16.75)	-17.68%
OTW	515.83	\$447.69	\$362.83	\$68.14	15.22%	\$84.86	23.39%
Average Races Per Day							
Thoroughbred	64.53	105.58	115.16	(41.05)	-38.88%	(9.58)	-8.32%
Quarter Horse	3.65	5.17	3.55	(1.52)	-29.40%	1.62	45.63%
Paint/Appaloosa Mixed	0.00 13.04	0.00 20.70	0.00 18.34	0.00 (7.66)	0.00% -37.00%	0.00 2.36	0.00% 12.87%
Steeplechase/Harness	14.27	37.34	50.60	(23.07)	-61.78%	(13.26)	-26.21%
OTW	95.50	168.80	187.65	(73.30)	-43.42%	(18.85)	-10.05%
Federal Income Tax Withheld	\$215,163.00	\$41,976.00	\$107,648.00	\$173,187.00	412.59%	(\$65,672.00)	-61.01%
State Income Tax Withheld	\$48,544.00	\$9,785.00	\$23,300.00	\$38,759.00	396.11%	(\$13,515.00)	-58.00%

## **ENDNOTES**

### NOTE 1

Handle for guest facilities are not considered a part of the total net wagered. Intrastate guest commissions are also reported as a Host payment from another in-state racing facility.

### Note 2

Wagers and number of races placed at OTW sites are not available by breed at this time.

### NOTE 3

2008 unclaimed tickets will be reported in the year-end report for all tracks.

### NOTE 4

City and County tax amounts represent both live and simulcast races.

### **NOTE 5**

Race day number totals, net wagered and attendance is a compilation of on-track and OTW amounts. Therefore, care must be taken when interpreting and analyzing averages.

**APPALOOSA HORSE RACING** The form of horse racing in which each participating horse is an Appaloosa registered with the Appaloosa Horse Club or any successor organization and mounted by a Jockey.

**ARABIAN HORSE RACING** The form of horse racing in which each participating horse is an Arabian registered with the Arabian Horse Club Registry of America and approved by the Arabian Horse Racing Association of America or any successor organization, mounted by a Jockey, and engaged in races on the flat over a distance of not less then one-quarter (1/4) mile or more than four (4) miles.

**ATTENDANCE** Attendance at licensed Oklahoma wagering sites as reported by individual associations or fairs.

**BREEDING DEVELOPMENT FUND SPECIAL ACCOUNT (B.D.F.S.A.)** All monies received by the Commission for deposit in the fund as revenue received from commissions on exotic wagering as determined by Oklahoma Statutes.

**BREAKAGE** The odd cents by which the amount payable on each dollar wagered exceeds a multiple of ten cents.

**COMMISSIONS** Takeout or monies withheld from pari-mutuel wagering as prescribed by Oklahoma Statutes.

**EXOTIC POOLS** Means the total wagers under the pari-mutuel system on the finishing position of two or more horses on one race or on the finishing position on one or more horses for two or more races.

**GUEST FACILITY** An association authorized by the Commission to offer, sell, cash, redeem, or exchange pari-mutuel tickets on races being run at a host association.

**HOST TRACK** An association conducting a licensed pari-mutuel meeting from which authorized contests or entire performances are simulcast.

**INTERSTATE** Refers to between states, i.e. Wagering conducted by a betting system outside the State of Oklahoma on the results of one or more races running at an Oklahoma host association.

**INTRASTATE** Refers to within the State, i.e. the exchange of live racing programs between any Oklahoma racing associations for the purpose of wagering.

**LICENSEE** A pari-mutuel organization granted a license by the Oklahoma Horse Racing Commission to conduct pari-mutuel racing.

**LOCAL TAX (CITY/COUNTY)** Additional takeout designated for distribution to local municipalities. Local municipalities receive a distribution of total monies wagered at an off-track wagering facility as designated by law.

**NET PAID TO PUBLIC** Winnings from pari-mutuel wagers returned to the public.

**NET WAGERED** The Net Wagered column includes all common pool wagering accepted by Oklahoma organizational licenses on live and simulcast races.

**OFF-TRACK WAGERING (OTW)** Any organization licensee shall file with the Oklahoma Horse Racing Commission its plan to conduct pari-mutuel wagering at a facility or facilities located outside the organization licensee's racing enclosure.

**OKLAHOMA BRED PROGRAM** An accredited Oklahoma-Bred horse shall mean an Arabian, Appaloosa, Quarter, Paint, Pinto, Thoroughbred, and any other breed not otherwise specified in the Act, and which meets certain requirements.

**ON-TRACK** Refers to activity at the host track facility.

**PAINT HORSE RACING** The form of horse racing in which each participating horse is a Paint horse registered with the American Paint Horse Association or any successor organization and mounted by a Jockey.

**PARI-MUTUEL** A form of wagering on the outcome of horse races whereby wagers are placed into wagering pools; win, place, show, or other pools designating the finishing position of two or more horses in a race or races. When the outcome of the race or races has been declared official, wagers comprising each pool are distributed as winnings less the amounts retained as takeout: licensee, purses, host, etc.

**PARI-MUTUEL SYSTEM OF WAGERING** A form of wagering on the outcome of horse races in which those who wager purchase tickets of various denominations on a horse or horses.

**PARI-MUTUEL TAX** Tax portion of monies wagered retained by the State of Oklahoma from parimutuel wagering.

**PER CAPITA** Per capita, total wagers divided by total attendance.

**PINTO HORSE RACING** The form of horse racing in which each participating horse is a Pinto horse registered with the Pinto Horse Association of American, Inc., or any successor organization and mounted by a Jockey.

**PURSES** Portion of the takeout retained by horsemen from pari-mutuel wagering as determined by Oklahoma Statutes.

**QUARTER HORSE RACING** The form of horse racing in which each participating horse is a Quarter Horse registered with the American Quarter Horse Association or any successor organization, mounted by a Jockey, and engaged in a race on the flat.

**RACE DAY** A day during which horse races are conducted.

**RACE MEETING** The entire period of time not to exceed twenty (20) calendar days separating any race days for which an organization license has been granted to a person by the Commission to hold horse racing where a pari-mutuel system of wagering is conducted.

**SIMULCAST** Means audio-visual transmission of a race meeting to off-track betting systems for the purpose of accepting wagers on the results of horse racing events. May include the transmission of pari-mutuel wagering odds, amounts wagered and the payoffs of such events, and other horse racing programming relating to the racehorses or participants.

**SIMULCAST DAYS** Days when the organization licensee is not conducting live racing, the licensee may accept wagers on the results of not more than six out-of-state full racing programs.

**STATE AUDITOR FEE** The State Auditor and Inspector receives one-tenth of one percent (1/10th of 1%) of total monies wagered at the racing enclosure on out-of-state simulcast races as well as OTW facilities on all races.

**THOROUGHBRED HORSE RACING** The form of horse racing in which each participating horse is a Thoroughbred horse registered with The Jockey Club or any successor organization, mounted by a Jockey, and engaged in races on the flat.

**UNCLAIMED TICKETS** Tickets must be cashed within sixty (60) days after their purchase. Any unclaimed proceeds will be deposited into the Oklahoma Breeding Development Fund Special Account on a calendar quarterly basis.

**WIN, PLACE, SHOW (WPS)** The total wagers under the pari-mutuel system on any horse in a particular race to finish first, second, or third.



# OFFICE OF THE STATE AUDITOR AND INSPECTOR 2300 N. LINCOLN BOULEVARD, ROOM 100 OKLAHOMA CITY, OK 73105-4896

**WWW.SAI.OK.GOV**